

PPL(A)		Application &	& repor		ntio Lippnop Nu		
			Applica	nt's Licence Nr.			
Applicant : Last name:			First	name:		Date of birth	:
Private address: Street	/box:						_
Postal code:	Ci	ty:			Country:		
Phone mobile:	Pł	none office:			e-mail:		
To be completed by ex	aminer:						
Skill Test		0	☐ Conversion of a 3 rd country ICAO licence				
Details of check:							
Date:	Type of aeroplane:			Registration:	Class/Type F	Rating:	
Departure:	Destination:			Block-off:	Block-on:	Block time:	# of landings:
			_		-	-	
Result: passed	☐ failed (see	last page)	□ ра	rtial passed (see las	st page)		
Remarks:							
I confirm that the test/o	check has been carrie	d out in full co	mpliar	ce with the provisi	ons of FCL.1005, F	CL.1015(c) and FC	L.1030.
Examiner last name:			First name:				
Examiner licence Nr.:				Foreign Examiner	Certificate Nr.:		
Date and place:				Signature of Exam	iner:		
To be completed by ap	plicant:						
I declare that							
issued in and	ess a pilot licence, ce other EASA Member S oplied for a pilot licence	State.					

ADMINISTRATIVE INFORMATION – FOR FOCA ONLY

I have never possessed any personnel licence, certificate, rating, authorisation or attestation with the same scope and in the same category issued in another EASA Member State which was revoked or suspended in any other EASA Member State. the information provided is correct. I am aware of the consequences of providing false information, such as being denied

.Signature of applicant

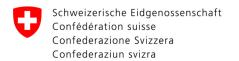
Version ISS 01 REV 01 / 08.01.2024 Prepared by SBFP / pah Released by SL SBFP, 21.12..2023
Business object BAZL-341.301.-1 Revised by SBFP / spe Distribution Internal / External

a license, certificate, rating, authorisation or attestation, or having it revoked or cancelled.

category issued in another EASA Member State.

Date and place:

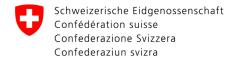
FOCA Form 60.220 send to: pel-qc@bazl.admin.ch 1/6



	Licence Nr.						
Recom	Recommendation for the skill test						
ATO/ D	ATO/ DTO name:						
Name of Head of Training: Licence nr.:							
Locatio	n & date:		{	Signature of Head of Training:			
Details of conditions: instruction and flying experience before PPL(A) skill test							
a)	Applicants minimum age: 17 years						
b)	Enclose copy of passport						
c)	EASA Medical class	2		1	valid until:		
d)	Theoretical examination PPL(A) passed				date:		
e)	VFR radiotelephony practical test passe	d			date:		
f)	Language proficiency check MNM level	4 passed (if app	olcable)		date:		
g)	g) Total flight experience according PART FCL.210.A (incl. FSTD) (Crediting. Applicants holding a pilot licence for another category of aircraft, with the exception of balloons, shall be credited with 10 % of their total flight time as PIC on such aircraft up to a maximum of 10 hours. The amount of credit given shall in any case not include the requirements in FCL.210.A (a)(2).						
	A copy of the relevant logbook pages	must be subn	nitted.		(MAX 10 HR) hours:		
h)	Dual instruction				(MNM 25 HR) hours:		
	of which instruction time FSTD				(MAX 5 HR) hours:		
i)	Solo instruction				(MNM 10 HR) hours:		
	of which solo cross country				(MNM 5 HR) hours:		
	1 solo flight incl. 2 stops (MNM 270 km great circle distance):						
	LEG 1	DEP:		DEST:	great circle dist. km:		
	LEG 2	DEP:		DEST:	great circle dist. km:		
	LEG 3	DEP:		DEST:	great circle dist. km:		
					total km:		
j)	Additionally for night qualification						
	Form 60.611 attached						

A copy of the relevant logbook pages (flight experience & FSTD pages) showing the confirmed completion of the flight instruction must be attached to this form

FOCA Form 60.220 send to: pel-qc@bazl.admin.ch 2 / 6



Licence Nr.	

Section 0.	Examination of theoretical knowledge	passed	failed
Examiner initials			

Secti	on 1. Pre-flight operations & departure	passed	failed	n/a
a.	Pre-flight documentation NOTAM and Weather briefing			
b.	Mass & balance and performance calculation			О
C.	Aeroplane inspection & servicing			
d.	Engine starting and after starting procedures			
e.	Taxiing & aerodrome procedures, pre take-off procedures			
f.	Take-off and after take-off checks			
g.	Aerodrome departure procedures			
h.	ATC compliance & R/T procedures			
St. I - Localitication in an adult and a strength in the state of the strength in the strength				

if n/a, a justification is needed under "remarks" on page one of this form

Examiner initials

Secti	ion 2. General airwork	passed	failed	n/a
a.	ATC compliance & R/T procedures			
b.	Straight and level flight with speed changes			
c.	Climbing: i) Best rate of climb ii) Climbing turns iii) Levelling off			
d.	Medium (30° bank) turns			
e.	Steep (45° bank) turns, including recognition & recovery from a spiral dive			
f.	Flight at critically low airspeed with and without flaps			
g.	Stalling: i) clean stall and recover with power ii) Approach to stall in descending turn with bank angle 20°, approach configuration iii) Approach to stall in landing configuration			
	Descending: i) With and without power ii) Descending turns (steep gliding turns) iii) Levelling off ustification is needed under "remarks" on page one of this form	-		

IT n/a, a justification is needed under "remarks" on page one or this form

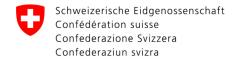
Examiner

Secti	on 3. En-Route procedures	passed	failed	n/a
a.	Flight plan, dead reckoning & map reading			
b.	Maintenance of altitude, heading and speed			
C.	Orientation, timing and revision of ETAs & log keeping			
d.	Diversion to alternate aerodrome (planning and implementation)			
e.	Use of radio navigation aids			
f.	Basic instrument flying check (180° turn in simulated IMC)			
g.	Flight management (checks, fuel systems & carburator icing, etc.)			
h.	ATC compliance & R/T procedures			
if n/a, a justification is needed under "remarks" on page one of this form				
Examiner initials				

Section	on 4. Approach and landing procedures	passed	failed	e/u
a.	Aerodrome arrival procedure			
b.	*) Precision landing (short field landing), Crosswind landing (if suitable conditions available)			
C.	*) Flapless landing			
d.	*) Approach to landing with idle power (SE only)			
e.	Touch and go			
f.	Go-around from low height			
g.	ATC compliance & R/T procedures			
h.	Actions after flight			
*) this items may be combined at the discretion of the FE				
if n/a, a justification is needed under "remarks" on page one of this form				
Examiner initials				

Secti	on 5. Abnormal & emergency procedures	passed	failed	n/a
This se	ection may be combined with Sections 1 to 4			
a.	Simulated engine failure after take-off (SE only)			
b.	*) Simulated forced landing (SE only)			
C.	Simulated precautionary landing (SE only)			
d.	Simulated emergencies			
e.	Oral questions			
*) this items may be combined at the discretion of the FE				
if n/a, a justification is needed under "remarks" on page one of this form				
Examiner initials				

FOCA Form 60.220 send to: pel-qc@bazl.admin.ch 3 / 6



Licence Nr.	

Secti	on 6. Simulated asymmetric flight	passed	failed	n/a
This se	ction may be combined with Sections 1 to 5			
a.	Simulated engine failure during take-off (at a safe altitude unless carried out in FFS)			
b.	Asymmetric approach and go-around			
c.	Asymmetric approach and full stop landing			
d.	Engine shut down and restart			
e.	ATC compliance, R/T procedures or airmanship			
f.	As determined by the FE: any relevant items of the class/type rating skill test to include, if applicable: i) Aeroplane systems including handling of auto pilot ii) Operation of pressurization system iii) Approach to stall in landing configuration			
g.	Use of de-icing and anti-icing system			
h.	Oral questions			
* if n/a, a justification is needed under "remarks" on page one of this form				
Examiner initials				

Conduct of the skill test

An applicant shall pass all applicable sections. If any item in a section is failed, that section is failed. Failure in more than one section will require the applicant to take the entire test again. An applicant failing only one section shall take the failed section again. Failure in any section of the re-test, including those sections that have been passed on a previous attempt, will require the applicant to take the entire test again. All sections of the skill test shall be completed within six months.

Further training may be required following any one failed skill test. Failure to achieve a pass in all sections of the test in two attempts will require further training as determined by the Authority. There is no limit to the number of skill tests that may be attempted.

The Authority will provide the FE with adequate safety advice to ensure that the test is conducted safely.

Should the applicant choose to terminate a skill test for reasons considered inadequate by the FE, the applicant shall retake the entire skill test. If the test is terminated for reasons considered adequate by the FE, only those sections not completed shall be tested in a further flight.

Any manoeuvre or procedure of the test may be repeated once by the applicant. The FE may stop the test at any stage if it is considered that the applicant's demonstration of flying skills requires a complete re-test.

An applicant shall be required to fly the aeroplane from a position where the pilot-in command functions can be performed and carry out the test as if there is no other crew member. Responsibility for the flight shall be allocated in accordance with national regulations.

The route to be flown for the navigation test shall be chosen by the FE. The route may end at the aerodrome of departure or at another aerodrome. The applicant shall be responsible for the flight planning and shall ensure that all equipment and documentation for the execution of the flight are on board.

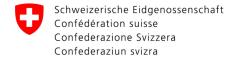
An applicant shall indicate to the FE the checks and duties carried out, including the identification of radio facilities. Checks shall be completed in accordance with the authorised check list for the aeroplane which the test is being taken. During pre-flight preparation for the test the applicant is required to determine power settings and speeds. Performance data for take-off, approach and landing shall be calculated by the applicant in compliance with the operations manual or flight manual for the aeroplane used.

The FE will take no part in the operation of the aeroplane except where intervention is necessary in the interests of safety or to avoid unacceptable delay to other traffic.

To be completed by foreign examiner:

I hereby declare that I,	
	ational procedures and requirements of the FOCA contained
date	signature

FOCA Form 60.220 send to: pel-qc@bazl.admin.ch 4 / 6

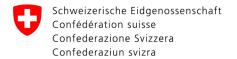


Licence Nr.	

This page should be completed in all cases by the Examiner. Refer to GM/INFO Examination Guide for details

Competency Performance Indicator (CPI)	Remark and notes	Grading Section				
For Observable Behaviours OBs, refer to GM/INFO Examination Guide	Remark and notes	fail 1	2	3	4	5
K - Application of knowledge Demonstrates knowledge and understanding of relevant information, operating instructions, aircraft systems and the operating environment						
P - Application of procedures and compliance with regulations Identifies and applies appropriate procedures in accordance with published operating instructions and applicable regulations						
M - Aircraft flight path management — manual control Controls the flight path through manual control						
A - Aircraft flight path management — automation Controls the flight path through automation						
C - Communication Communicates through appropriate means in the operational environment, in both normal and non-normal situations						
L - Leadership & teamwork Influences others to contribute to a shared purpose. Collaborates to accomplish the goals of the team						
D - Problem-solving — decision-making Identifies precursors, mitigates problems, and makes decisions						
S - Situation awareness and management of information Perceives, comprehends/manages information and anticipates its effect on the Flight						
W - Workload management Maintains available workload capacity by prioritising and distributing tasks using appropriate resources						
Free Text/ notes				1		

FOCA Form 60.220 send to: pel-qc@bazl.admin.ch 5 / 6



Licence Nr.		

This page has to be completed and signed by examiner and applicant if test failed or partial passed.				
Failed item:	Remarks:			
Details of the fai	led or partial p	assed test:		
		I have received the test/check result and been		
		informed about my rights of appeal		
	Date and Place	Signature of applicant	Signature of examiner	

Hinweis:

Innert 10 Tagen nach Zustellung des Ergebnisses vom Skill Test/Proficiency Check kann beim Bundesamt für Zivilluftfahrt, 3003 Bern, schriftlich die Ausstellung einer beschwerdefähigen Verfügung über das Prüfungsresultat verlangt werden.

Remarque[.]

Il est possible, dans les dix jours suivant la communication du résultat du Skill Test/Proficiency Check d'obtenir, sur réquête écrite auprès de l'Office fédéral de l'aviation civile, 3003 Berne, une décision susceptible de recours portant sur le résultat dudit examen.

Avviso

Entro dieci giorni dall'invio dei resultati dello Skill Test/Proficiency Check può essere richiesta per iscritto all'Ufficio federale dell'aviazione civile, 3003 Berna, una decisione impugnabile sull'esito dell'esame.

Remark

Within 10 days after receipt of this skill test/proficiency check result, an appealable decision about the test / check results may be requested in writing to the Federal Office of Civil Aviation, 3003 Bern, using one of the official languages (German/French/Italian)

FOCA Form 60.220 send to: pel-qc@bazl.admin.ch 6 / 6